Space Qualified Erbium/Ytterbium Small Signal Fiber Amplifier





DATASHEET





provides cost-effective solutions for satellite communication amplification. It is specially built using high reliability components of semiconductor lasers, WDM, isolator, and tap monitor. The product has the advantages of high reliability, high power output, high gain and low noise. The module is specially made to be operated in vacuum environment. The compact module is suited for system integration with universal control interface. Customer configuration is available.

Agiltron Space Grade High Reliability Erbium/Ytterbium doped fiber amplifier

The EDFA has isolators on both input and output.

These Erbium-Doped Fiber Amplifiers (EDFAs) are engineered for a long operational lifespan, typically designed to function reliably for over 10 years. This durability is achieved through high-quality components and robust manufacturing processes. The design considerations include thermal management, component selection, and rigorous testing to maximize the amplifier's longevity and efficiency.

Features

- Low Noise
- High Output Up to -10dBm
- High Stability
- High Reliability
- Vacuum Operation

Applications

Satellite Communication

Specifications

Parameter	Min	Typical	Max	Unit	
Wavelength		1553.33 / 1536.61		nm	
Input Power	-47		-33	dBm	
Maximum Input Non-Damage Power			0	dBm	
Saturated Output Power @1553.33nm			-10	dBm	
Saturated Output Power @1536.61nm			-20	dBm	
Output Power Control Stability (EOL to BOL)			15	%	
Power Conversion Efficiency [2]	8		11		
Monitor Wavelengths		1553.33 and 1536.61		nm	
Noise Figure			4.5	dB	
Polarization Mode Dispersion [4]			1	ps	
Input/output Isolation	35			dB	
Backward ASE			-45	dBm	
Adjustable Output Power		Yes			
Fiber Type	12				
Working Temperature	-30		70	°C	
Storage Temperature	-40		85	°C	
Power Supply	DC +5V/GND				
Communication		RS232			

Notes:

- [1] Maximum optical output power. For Booster type only
- [2] Define as the ratio of Electrical Input Power/Optical Output Power
- [3] Amplification. Output power = Gain X Input power. For weak signals, buy a preamplifier
- [4] Random polarization version only
- [5] Polarization Maintaining only
- [6] The regular range is -5 to 40°C, for extended range requires additional cost
- * Preamplifier output power is limited to 25dBm

Note: The specifications provided are for general applications with a cost-effective approach. If you need to narrow or expand the tolerance, coverage, limit, or qualifications, please [click this <u>link</u>]:

Legal notices: All product information is believed to be accurate and is subject to change without notice. Information contained herein shall legally bind Agiltron only if it is specifically incorporated into the terms and conditions of a sales agreement. Some specific combinations of options may not be available. The user assumes all risks and liability whatsoever in connection with the use of a product or its application.

Rev 08/29/24

© Photonwares Corporation

P +1 781-935-1200

E sales@photonwares.com



Space Qualified Erbium/Ytterbium Small Signal Fiber Amplifier





DATASHEET

Mechanical Dimension (33dBm)

Package Choices



Component



Benchtop



Net-Control Rack

© Photonwares Corporation

P +1 781-935-1200

E sales@photonwares.com

www.agiltron.com

Space Qualified Erbium/Ytterbium Small Signal Fiber Amplifier





DATASHEET

Modes Description

The EDFAs have both ACC mode - automatic current control or constant current control and APC mode - automatic power control settable via GUI. In the ACC mode, the pump laser's current is set by the user and automatically locked by the EDFA to achieve a constant pumping current. The EDFA's output power is proportional to the input power and has output even though the input signal is weak. In the APC mode, the user sets the output power, and the EDFA automatically maintains the output constant in a feedback laser pump control way. When the input optical power fluctuates, the APC mode minimizes the fluctuation of the output power and is suitable for power type and line type EDFA.

Ordering Information

	6										
Prefix	Туре	Wavelength Channel	Power Gain ^[1]	Pump Laser Power Extra Margin ^[2]	Polarization	Package	Cable Type	Fiber Length ^[3]	Connector ^[4]	Low Temperature	High Temperature
EDFA-		1553.33 nm = 1 1536.61 nm = 2	36dB = 3	10% = 1 20% = 2 30% = 3	Random = 1 PM = 2	Component = 1 Special = 0	Bare fiber = 1 0.9mm tube = 3 3mm cable = 5 Special = 0	0.25m = 1 0.5m = 2 1.0m = 3 Special = 0	None = 1 FC/PC = 2 FC/APC = 3 SC/PC = 4 SC/APC = 5 LC/APC = A LC/UPC = U Special = 0	-5°C = 1 -30°C = 2 Special = 0	40°C = 1 70°C = 2 Special = 0

- [1]. For Booster, Power means maximum output power. For Preamp, Power means maximum amplification gain.
- [2]. At 36dB full amplification power
- [3]. For >1W modules, the fiber cables extrude out of the front.
- [4]. Regular connector only rated to 0.5W and will burn at higher power. We make a special beam expanded connector to handle up to 5W

NOTE:

☐ Preamplifier output power is limited to 25dBm

Application Notes

Fiber Core Alignment

Note that the minimum attenuation for these devices depends on excellent core-to-core alignment when the connectors are mated. This is crucial for shorter wavelengths with smaller fiber core diameters that can increase the loss of many decibels above the specification if they are not perfectly aligned. Different vendors' connectors may not mate well with each other, especially for angled APC.

Fiber Cleanliness

Fibers with smaller core diameters (<5 μm) must be kept extremely clean, contamination at fiber-fiber interfaces, combined with the high optical power density, can lead to significant optical damage. This type of damage usually requires re-polishing or replacement of the connector.

Maximum Optical Input Power

Due to their small fiber core diameters for short wavelength and high photon energies, the damage thresholds for device is substantially reduced than the common 1550nm fiber. To avoid damage to the exposed fiber end faces and internal components, the optical input power should never exceed 20 mW for wavelengths shorter 650nm. We produce a special version to increase the how handling by expanding the core side at the fiber ends.

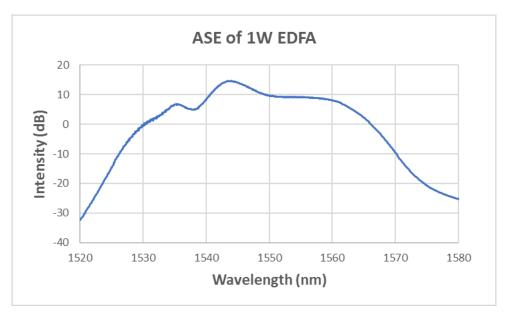
Space Qualified Erbium/Ytterbium Small Signal Fiber Amplifier

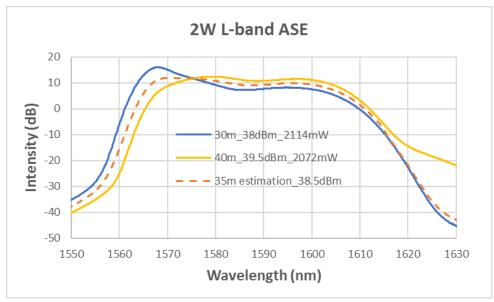





DATASHEET

Typical Spectrums







Space Qualified Erbium/Ytterbium Small Signal Fiber Amplifier





DATASHEET

Control GUI

